

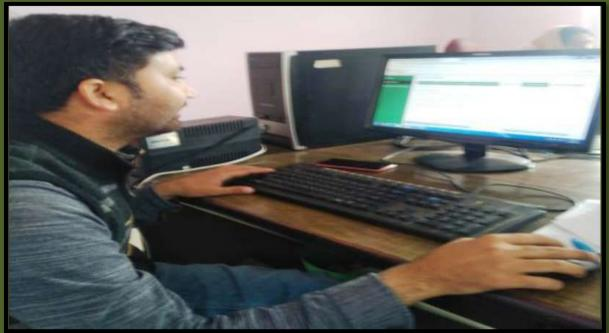
Government of Jammu and Kashmir Directorate of Horticul ture Planning and Marketing Narwal Jammu

EPARTMENTAL ACTIVITE HARKET RATES **MALY BULLET** 22-02-2021

DIRECTOR HORTICULTURE (P&M)



AGMO AKHNOOR Online uploading PMFME scheme cases.



AMO BISHNAH

Online submission of one more application form of PMFME scheme



AGMO BATOTE

Meeting with growers and traders Association regarding allotment of shopsites





AMO BANDIPORE



MEETING GROWERS , REGARDING DEPARTMENTAL ACTIVITIES, BUSY WITH PLANTATION

MEETING WITH M/s Mr poultry regarding pmfe odop

MOTIVATION REGARDING PMFE ODOP



AMO BUDGAM Meeting with District Commissioner Budgam





Office Meeting





AMO BARAMULLA 1. Interactive meetings with Dry fruit growers of Uri for Walnut processing unit



2 Bomia office meeting growers regarding departmental activities.



3 Guidance to Fruit growers from Kunzer Tangmarg for establishing apple processing units.



<mark>AMO KULGAM</mark>

Interation with Traders, growers & enterprenures for formation of FPOs.



2 Meeting at DDC office regarding preparations for the Maha- Shivaratri festival.






AMO DODA

Interaction with the Olive beneficiary / awareness about the departmental Schemes.









AMO KUPWARA



2. AGMO Pattan interacted with fruit growers about ODOP and top to total operation green



AGMO KUTHUA

Visit to Pvt. Fruit & vegetable mandi Dayalachak (kathua) & interacted with the traders.





AMO PULWAMA

1.Inspecting fencing /plinth of Prichoo F& V market



2. Discussing strategy for conduction of awareness camp



AGMO REASI Interation regarding marketing of strawberry in the upcoming season.





AMO SAMBA

DLC meeting at Samba for screening of PMFME ODOP cases in the district.





AMO SHOPIAN VISIT TO MEGA FRUIT MANDI AGLAR SHOPIAN TO SEE THE ARRANGEMENTS FOR UPCOMING FRUIT SEASON.





AMO SOPORE

Discussions about the shopsite allotments with traders at sopore





Fruit & Vegetable Market Parimpora Srinagar



AGRICULTURAL MARKETING INFORMATION SYSTEM (AGMARKNET) A STEP TO GLOBLIZE INDIAN AGRICULTURE

Logged as: Parimpore

A PROJECT OF DIRECTORATE OF MARKETING AND INSPECTION DEPARTMENT OF AGRICULTURE AND CO-OPERATION, MINISTRY OF AGRICULTURE, GOVERNMENT OF INDIA

Main Menu Logout

Data Sent on 22/02/2021

Commodity	Quantity	Unit	Variety	Grade	Min Price.	Mod Price.	Max Price.	Unit
Banana	45	Tonne	Other	Medium	2900	3050	3200	Rs./Quintal
Bottle gourd	9	Tonne	Other	FAQ	1800	1900	2000	Rs./Quintal
Brinjal	5	Tonne	Other	FAQ	1800	1900	2000	Rs./Quintal
Cabbage	9	Tonne	Other	FAQ	700	800	900	Rs./Quintal
Capsicum	5	Tonne	Other	FAQ	2700	2850	3000	Rs./Quintal
Carrot	18	Tonne	Other	FAQ	1400	1500	1600	Rs./Quintal
Cauliflower	9	Tonne	Other	FAQ	1000	1100	1200	Rs./Quintal
Cucumbar (Kheera)	5	Tonne	Other	FAQ	2700	2850	3000	Rs./Quintal
Field Pea	6	Tonne	Other	FAQ	3500	3600	3700	Rs./Quintal
French Beans (Frasbean)	18	Tonne	Other	FAQ	3500	3650	3800	Rs./Quintal
Garlic	5	Tonne	Other	FAQ	7500	8000	8500	Rs./Quintal
Grapes	45	Tonne	Green	Medium	6500	7000	7500	Rs./Quintal
			Other	Medium	9000	9250	9500	Rs./Quintal
Green Chilli	6	Tonne	Other	FAQ	6000	6500	7000	Rs./Quintal
Kinnow	54	Tonne	Other	Medium	2600	2700	2800	Rs./Quintal
Knool Khol	18	Tonne	Other	FAQ	1000	1100	1200	Rs./Quintal
Lemon	5	Tonne	Other	FAQ	7000	7250	7500	Rs./Quintal
Onion	45	Tonne	Other	FAQ	4500	4650	4800	Rs./Quintal
Orange	72	Tonne	Other	Large	6000	6600	7200	Rs./Quintal
			Other	Medium	5600	6000	6400	Rs./Quintal
			Other	Small	4800	5000	5200	Rs./Quintal
Pineapple	5	Tonne	Other	Large	4000	4250	4500	Rs./Quintal
			Other	Medium	5000	5250	5500	Rs./Quintal
Pomegranate	36	Tonne	Other	Medium	1100	1250	1400	Rs./Quintal
Potato	36	Tonne	Other	FAQ	800	1100	1400	Rs./Quintal
Spinach	5	Tonne	Other	FAQ	2000	2250	2500	Rs./Quintal
Tomato	27	Tonne	Other	FAQ	2400	2500	2600	Rs./Quintal
Turnip	5	Tonne	Other	FAQ	800	900	1000	Rs./Quintal

Executing Agency: National Informatics Center, Ministry of Communication and Information Technology, Government of Iodia

Fruit & Vegetable Market Narwal,Jammu



AGRICULTURAL MARKETING INFORMATION SYSTEM (AGMARKNET)

Data Sent on 22/02/2021

Commodity	Quantity	Unit	Variety	Grade	Min Price.	Mod Price.	Max Price.	Unit
Apple	36	Turine	Delicious	Large	6000	2500	8008	Rs./Quintal
Danana	135	Tistate	Other	Large	2200	2900	0000	Ph./Durnal
BhindifLadies Finger)	47	Turme	Other	FAQ	4500	4790	6000	Pis./Quintal
Brinjat	54	Torre	Other	FAG	1000	1250	1500	Rs./Quintal
Cabbage	120	Torene	Other	FAD	400	410	600	Plu/Questal
Gaphicum	46	Tanne	Other	FAG	9000	0100	9556	Pis/Guettal
Carrot	58	Torine	Other	FAQ	1000	1100	1200	Rs./Quintal
Cauliflower	140	Tarres	Other	FAQ	800	800		Pis/Outstal
Cucumbar Kheera)	50	Torone	Other	FAQ	2000	2250	2600	Re./Quintal
Garlic	58	Torme	Other	FAG	7000	8500	10008	Rs./Quintal
Ginger(Green)	36	Torrine	Other	FAQ	8003	2400	2010	Rs./Quintai
Green Chilli	30	Torme	Other	FAG	3000	3250	2010	Hs./Quntal
Guava	36	Tonne	Other	Large	2000	3800	4000	Re./Ountel
Indian Bearns (Seam)	87	Torone	Other	FAQ	2000	9150	9000	Rs./Quintal
Kinnow	135	Tomme	Kenne	Large	(1300	2500	3000	Pis./Quintal
Knosi Khoi	130	Torme	Other	FAG	40.0	45/	544	Pa-/Quintal
Lemon	43	Turine	Other	FAQ	0008	62592	8000	Rs./Quintal
Lotus Sticks	19	Tonne	Lotus Slicks	FAQ	40000	ROOM .	BOARD .	Pe./Quintal
Mashrooma	18	Tistere	Other	FAD	9000	8500	10000	Pix/Questal
Mousambi(Swee Lime)	9	Torone	Other	Large	4000	5000	6000	Rs./Duintal
Dalon	166	Torine	Other	FAQ	CONIC.	38942	4100	Pis/Quintal
Orange	27	Torse	Negouri	Large	5000	80000	70.000	Ph./Quintal
Рарлуп	345	Taratwe	Other	Large	0000	8850	0000	Ra./Quintal
Peas Wet	86	Torme	Cither	FAQ	2000	22561	24/35	Rs./Quintal
Pineapple	39	Tarene	Pine Apple	Largo	3000	3800	4000	Ps./Quintal
Pomegranate	36	Tursne	Other	Lorge	6000	8000	10000	Rs./Quintal
Potato	395	Torese	Local	FAG.	790	178	800	Rs./Guntal
Pampkin	48	Three	Other	FAQ	1800	1000	2000	Pis/Guintal
Raddish	140	Tonne	Other	FAO	800	650	You	Rs./Quintal
Round gourd	19	Tonne	Other	FAQ	1700	1850	2010	Rs./Quintal
Spinach	56-	Torrive	Other	FAQ	900	890	1000	Pls./Quintal
Tender Coconut	36	Torvise	Other	Largo	3000	30507	asie	Pis/Ouivial
Tomato	145	Tomme	Other	PAQ	2900	3800	2700	He./Quintal
Turnip	34	Tonne	Turnip	FAG	500	5597	wire	Pa./Quintal
Water Melon	13	Turre	Other	Large	1000	3350	2500	Rs./Quintal

Executing Agency. National Informatics Center, Ministry of Communication and Information Technology, Government of India

Fruit & Vegetable Market Batingoo, Anantnag



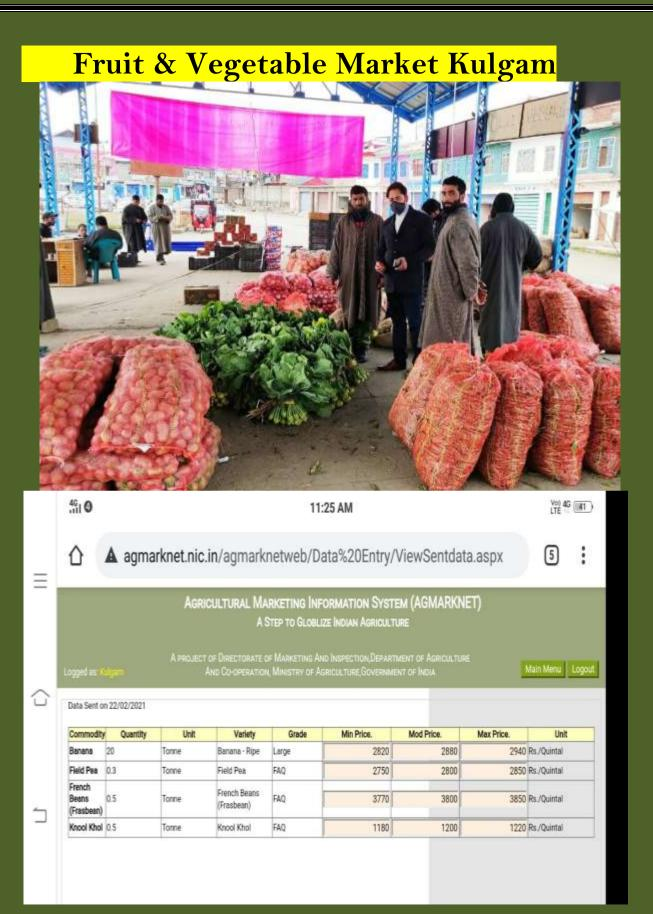
А ряснест ог Directorate of Marketing And Inspection. Department of Agriculture And Co-operation. Минатич ог Agriculture Government of Indus

Main Menu Logost

oded at: Advantagence (Atlantication)

Data Sent on 22/02/2021 Unit Max Price Mod Price. Min Price. Grade Variety Unit Quantity Sign Curtal Commodity 4500 1100 Other Large Tonne 1.6 a Chintal 1000 Banana 500 FAQ Other Torne 0.9 RL/Quintal 2400 Cabbage 2200 FAG Other Tente Oitta 0.7 Capsicum 1800 2000 FAG Other 2100 Tohre 2200 Rt. Quintal Carrot 2000 和日 Other Torne 0.9 2600 AL OLital Caulifiower 2400 2200 French Seans RQ Tonte French Beans (Frasbean) 0.8 Frasbéar 5530 5000 Large E Ditt Green Torne Grapes 和山 Other Rs, Cortal Tonte 5200 Onion Large Other 1400 Es. Queta Torre 15 Orange EAQ PER WE 600 4500 ks. Quintai Torre 14 5500 Peas Wet 1000 Other Tonne Pomegranate 阳白 1300 Pa. Conta Terra Potato FAE Other 2000 Reine 38 Raddish othe TOTTE Tomato

and the second s



Fruit & Vegetable Market Batote

AGRICULTURAL MARKETING INFORMATION SYSTEM (AGMARKNET) A STEP TO GLOBLIZE INDIAN AGRICULTURE

Logged as Extone

A PROJECT OF DIRECTORATE OF MARKETING AND INSPECTION DEPARTMENT OF AGRICULTURE And Co-operation, Ministry of Agriculture, Government of India

Main Menu Logout

Data Sent on 22/02/2021

Commodity	Quantity	Unit	Variety	Grade	Min Price.	Mod Price.	Max Price.	Unit
Apple	0.5	Tonne	Other	Medium	8000	9000	10000	Rs./Quintal
Banana	1.8	Tonne	Other	Medium	2800	2900	3000	Rs./Quintal
Bottle gourd	1	Tonne	Öther	FAQ	1300	1400	1500	Rs./Quintal
Brinjal	1.2	Tonne	Other	FAQ	1400	1500	1600	Rs./Quintal
Cabbage	2	Tonne	Other	EAQ	900	1000	1100	Rs./Quintal
Capsicum	0.5	Tonne	Capsicum	FAQ	2600	2800	3000	Rs./Quintal
Carrot	1.5	Tonne	Carrot	FAQ	1600	1700	1800	Rs./Quintal
Cucumbar (Kheera)	0.8	Tonne	Other	FAQ	2300	2400	2500	Rs./Quintal
Grapes	0.4	Tonne	Other	Medium	6500	7000	7500	Rs./Quintal
Green Chilli	0.5	Tonne	Green Chilly	FAQ	3600	3800	4000	Rs./Quintal
Guava	1.5	Tonne	Other	Medium	4000	4200	4400	Rs/Quintal
Indian Beans (Seam)	1.5	Tonne	Indian Beans (Seam)	FAQ	3500	3600	3700	Rs./Quintal
Kinnow	1.6	Tonne	Kinnow	Medium	2600	2800	3000	Rs./Quintal
Knool Khol	2	Tonne	Other	FAQ	1000	1100	1200	Rs./Quintal
Lemon	0.4	Tonne	Lemon	FAQ	5500	5750	6000	Rs./Quintal
Onion	2.5	Tonne	Other	FAQ	3500	3750	4000	Rs./Quintal
Papaya	1.2	Tonne	Other	Medium	3400	3500	3600	Rs./Quintel
Peas Wet	2	Tonne	Other	FAQ	2200	2300	2400	Rs./Quintal
Pomegranate	1.2	Tonne	Other	Medium	8000	9000	10000	Rs./Quintal
Potato	2	Tonne	Other	FAQ	1200	1300	1400	Rs./Quintel
Raddish	1.5	Tonne	Other	FAQ	700	800	900	Rs./Quintal
Tomato	1.5	Tonne	Other	FAQ	2200	2300	2400	Rs./Quintal
Turnip	1	Tonne	Other	FAQ	800	900	1000	Rs./Quintal

Executing Agency, National Informatics Center, Ministry of Communication and Information Technology, Government of India

Fruit & Vegetable Market Rajouri





agmarknet.nic.in/agmarknetweb/D... 🔿



AGRICULTURAL MARKETING INFORMATION SYSTEM (AGMARKNET) A STEP TO GLOBLIZE INDIAN AGRICULTURE

A PROJECT OF DIRECTORATE OF MAINETING AND INSPECTION, DEFAILTMENT OF AGRICULTURE AND CO-OPERATION, MINISTRY OF AGRICULTURE, GOVERNMENT OF INDIA

Main Menu Logout

Data Sent on 22/02/2021

Commodity	Quantity	Unit	Variety	Grade	Min Price.	Mod Price.	Max Price.	Unit
Banana	1.8	Tonne	Other	Medium	2800	3000	3200	Rs./Ouintal
Brtnjal	1.2	Tonne	Other	FAQ	1500	1750	2000	Rs./Quintal
Cabbage	2	Tonne	Other	FAQ	1000	1100	1200	Rs./Quintal
Capalcum	0.8	Tonne	Other	FAQ	3500	3750	4000	Rs./Quintal
Carrot	1	Tonne	Other	FAQ	1300	1400	1500	Rs./Quintal
Cauliflower	2.8	Tonne	Other	FAQ	1100	1200	1300	Rs /Quintal
Cucumbar (Kheera)	0.0	Tonne	Other	FAQ	2000	2250	2500	Rs /Quintal
French Beans (Frasbean)	0.7	Tonne	Other	FAQ	4000	4250	4500	Rs./Quintal
Guava	0.5	Tonne	Other	Medium	4000	4500	5000	Rs./Quintal
Kinnow	2.8	Tonne	Other	Medium	1600	1800	2000	Rs./Quintal
Knool Khol	1.4	Tonne	Other	FAQ	900	1000	1100	Rs./Quintel
Onion	1.7	Tonne	Other	FAQ	4300	4400	4500	Rs /Quintal
Papaya	0.5	Tonne	Other	Medium	2500	2750	3000	Rs /Quintal
Peas Wet	1.9	Tonne	Other	FAQ	1500	1750	2000	Rs./Quintal
Potato	1.8	Tonne	Other	FAQ	900	1000	1100	Rs./Quintal
Raddish	1.4	Tonne	Other	FAQ	800	900	1000	Rs./Quintal
Tomato	1.0	Tonne	Other	FAQ	2200	2400	2600	Re./Quintal

Executing Agency: National Informatics Center, Ministry of Communication and National Informatics Center, Government of India

Fruit & Vegetable Market Reasi



AGRICULTURAL MARKETING INFORMATION SYSTEM (AGMARKNET) A STEP TO GLOBLIZE INDIAN AGRICULTURE

A PROJECT OF DIRECTORATE OF MARKETING AND INSPECTION DEPARTMENT OF AGRICULTURE AND CO-OPERATION, MINISTRY OF AGRICULTURE, GOVERNMENT OF INDIA

Main Menu Logout

Data Sent on 22/02/2021

Commodity	Quantity	Unit	Variety	Grade	Min Price.	Mod Price.	Max Price.	Unit
Banana	1,4	Tonne	Banana - Ripe	Medium	2800	3000	3200	Rs./Quintal
Brinjal	1.2	Tonne	Round/Long	FAQ	1200	1400	1700	Rs./Quintal
Cabbage	1.2	Tonne	Other	FAQ	800	1000	1200	Rs/Quintal
Capsicum	0.5	Tonne	Other	FAQ	2000	2500	2800	Rs./Quintal
Carrot	0.8	Tonne	Other	FAQ	1400	1600	1800	Rs./Quintal
Cauliflower	2.6	Tonne	Other	FAQ	800	1000	1200	Rs./Quintal
Guava	0.6	Tonne	Guava Alahabad	Medium	3800	4200	4600	Rs./Quintal
Indian Beans (Seam)	0.8	Tonne	Other	FAQ	3800	4200	4500	Rs./Quintal
Kinnow	1.3	Tonne	Other	Medium	1800	2000	2200	Rs./Quintal
Knool Khol	1	Tonne	Other	FAQ	1500	1600	1800	Rs/Quintal
Mousambi(Sweet Lime)	10	Tonne	Mousambi	Medium	4500	4800	5500	Rs./Quintal
Onion	1.2	Tonne	Other	FAQ	3500	3800	4000	Rs./Quintal
Papaya	0.6	Tonne	Other	Medium	2500	2800	3000	Rs./Quintal
Peas Wet	1.6	Tonne	Other	FAQ	1700	1800	2200	Rs./Quintal
Pomegranate	0.4	Tonne	Other	Medium	8000	8500	9000	Rs./Quintal
Potato	2	Tonne	Other	FAQ	1000	1200	1400	Rs/Quintal
Raddish	1	Tonne	Other	FAQ	1000	1200	1300	Rs./Quintal
Tomato	1.5	Tonne	Other	FAQ	2000	2400	2700	Rs./Quintal

Executing Agency: National Informatics Center, Ministry of Communication and Information Technology, Government of India

Fruit & Vegetable Market Kathua



AGRICULTURAL MARKETING INFORMATION SYSTEM (AGMARKNET) A Step to Globilize Indian Agriculture

A project of Directorate of Marketing And Inspection, Department of Agriculture And Co-operation, Ministry of Agriculture, Government of India

Data Sent on 22/02/2021

Commodity	Quantity	Unit	Variety	Grade	Min Price.	Mod Price.	Max Price.	Unit
Apple	0.7	Tonne	Delicious	Medium	9000	9500	10000	Rs./Quintal
Banana	5.3	Tonne	Other	Medium	2800	2900	3000	Rs./Quintal
Brinjal	1.8	Tonne	Other	FAQ	1000	1100	1200	Rs./Quintal
Cabbage	3.2	Tonne	Other	FAQ	600	650	700	Rs./Quintal
Capsicum	2.4	Tonne	Other	FAQ	2600	2800	3000	Rs./Quintal
Carrot	3.5	Tonne	Other	FAQ	1000	1150	1300	Rs./Quintal
Cauliflower	4.3	Tonne	Other	FAQ	700	750	800	Rs./Quintal
Cucumbar (Kheera)	1.5	Tonne	Other	FAQ	1800	2000	2200	Rs./Quintal
Ginger(Green)	0.6	Tonne	Green Ginger	FAQ	3000	3250	3500	Rs./Quintal
Grapes	0.2	Tonne	Other	Medium	6000	6500	7000	Rs./Quintal
Green Chilli	0.5	Tonne	Other	FAQ	4000	4250	4500	Rs./Quintal
Guava	0.1	Tonne	Other	Medium	3000	3250	3500	Rs./Quintal
Indian Beans (Seam)	2.1	Tonne	Other	FAQ	2200	2350	2500	Rs./Quintal
Kinnow	3.7	Tonne	Kinnow	Medium	1500	2000	2500	Rs./Quintal
Knool Khol	3.1	Tonne	Other	FAQ	600	700	800	Rs./Quintal
Lemon	0.6	Tonne	Other	FAQ	5000	5500	6000	Rs./Quintal
Little gourd (Kundru)	2.3	Tonne	Little gourd (Kundru)	FAQ	1600	1800	2000	Rs./Quintal
Onion	4.6	Tonne	Other	FAQ	3400	3600	3800	Rs./Quintal
Orange	1.2	Tonne	Other	Medium	4000	4250	4500	Rs./Quintal
Papaya	0.8	Tonne	Other	Medium	2000	2250	2500	Rs./Quintal
Peas Wet	3.2	Tonne	Other	FAQ	1700	1850	2000	Rs./Quintal
Pomegranate	1.7	Tonne	Other	Medium	8000	9000	10000	Rs./Quintal
Potato	4.7	Tonne	Other	FAQ	900	1000	1100	Rs./Quintal
Pumpkin	2.6	Tonne	Other	FAQ	1200	1300	1400	Rs./Quintal
Raddish	3.2	Tonne	Other	FAQ	500	600	700	Rs./Quintal
Spinach	2.3	Tonne	Spinach	FAQ	700	750	800	Rs./Quintal
Tomato	4.8	Tonne	Other	FAQ	2000	2250	2500	Rs./Quintal

Executing Agency: National Informatics Center, Ministry of Communication and

Information Technology, Government of India

F & V Market Poonch (Apni Mand)



S.NO	Commodity / Item Rate	Retail Price Per Kg. (In
		Rs.)
1	Onion	40
2	Potato	12
3	Tomato	25
4	Beans	45
5	Brinjal	20
6	Cauliflower	13
7	Lemon	70
8	Cucumber.	25
9	Cabbage	12
10	Raddish	12
11	Spinach.	15
12	Capsicum	40
13	Carrot	20
14	Garlic	100
15	Ginger	60
16	Peas	25
17	Apple	40
18	Papaya	35
19	Orange	50/Dozen
20	Banana	30
21	Gauva	45

F&V Market Tapyal Samba Apni Mandi)



S.NO	Commodity / Item Rate	Price Per Kg. (In Rs.)
1	Onion	40-50
2	Potato	10-15
3	Tomato	20-25
5	Cauliflower	20
7	Cabbage	20
8	Knol-khol	10
10	Raddish	10
11	Spinach	10
12	Mashroom	130-140
13	Capsicum	40-50
14	Carrot	20-25
15	Peas	20-30
16	Apple	80-90
17	Banana	35-40
19	Kinnow	30-40
20	Orange	40-50

F&V MarketThandi Khui Samba (Apni Mandi)



S.No	Name of the Commodity / Item Rate	Retail Price Per Kg. (In Rs.)
1	Onion	40-45
2	Potato	12-15
3	Tomato	25-30
5	Cauliflower	20-25
7	Cabbage	20-25
8	Knol-khol	15-20
10	Raddish	10
11	Spinach	20
12	Mashroom	130-140
13	Capsicum	40-50
14	Carrot	15-20
15	Peas	20-25
16	Apple	70-80
17	Banana	35-40
18	Orange	50-60
19	Kinnow	30-40

Fruit & Vegetable Market Bishnah



S.NO	Commodity / Item Rate	Price/ Kg. (Rs.)
1	Cauliflower	09
2	Knol-khol.	7
3	Raddish	6
4	Turnip	6
5	Carrots	12
6	Potato	09
7	Tomato	30
8	Cabbage	06
9	Spinach.	08
10	Ginger	35
11	Methi	20
12	Corriander	15

AZADPUR MANDI N. DEHLI

T		1	ent of Jammu	D	AILY	MAR	KET I	NTEL	LIGEN	CE R	EPO	RT D.	ATEL	: 22-02-20	021			_
Comme	-	Unit of			Avera	age Whol	esale Pri	ce in Ru	pees			Arrivals in Mts		Arrivals in Trucks		-		
i. Na.	Market	dity	Variety	Pack	JK Supe		and a provide the second se				JK Fenc	Y	Daily	Cummulative		Freiß		
-+	-	-	-	-	-	Max	Avg.	Min	Max	Avg.	Min	Max	Avg.	Arrivals	arrivals till date	Arrivals	Commutative Arrivals	₹ pend
Delhi	Delhi		Delicious CS	5 10 KG	1050	1200	1125					+	*		us obte			325
1	Azadpur Mandi	Apple	Delicious	F/C	1050	1400	1225	600	800	700	400	500	450	820.90	202108.90	97	22468	
	Mandi		American	H/C			-	-	2.00		-	+	-			. ut	11100	
z	APMC	Apple	Delicious	F/C	1300	1500	1400	1000	1200	1100			÷.					
	Vashi	(pp)c	American	H/C	×.			-		~		4	-	17.60	21472.00	1	1220	89
	Kolkata Machua Apole	Delicious	F/C	+		-	+	-		12	-	12			-		-	
			Delicious	H/C		4		-		-			+					-
	Mandi	Apple	American	F/C	*	8.			-	+1	4	-		ND ARRIVALS	14300.00	N.A	1625	
	120250200		American	H/C							+			1				
Bar	ngalor		Delicious	F/C	1250	1450	1350	1000	1200	1180		-					-	+
e /	APMC	Apple	Maharaji	F/C		-	2				-		-	54.00	19242.00	3	1069	170
Ho	skur	ļ	Imerican	H/C	-		-	-		-	-	-						
							Ari	rivals o	f 21.02.	2021 a	lsa in	orpor	ated	892.50	257122.90	96	26382	

(Ram Savak , KAS) Director Horticulture (P&M)

